

((

IEPE Accelerometer
Wide Bandwidth to 10kHz
M3 Side Connector
Miniature, Lightweight (2.4gm)

The Model 7101A is a miniature, high performance IEPE accelerometer available in ±50g to ±1000g dynamic ranges. The accelerometer is designed for high frequency vibration and shock measurements and offers a wide bandwidth to >10kHz utilizing stable piezo-ceramic crystals in annular shear mode. The model 7101A features a hermetically sealed titanium housing and the popular through hole mount configuration. The standard operating temperature range extends from -55°C to +125°C.

FEATURES

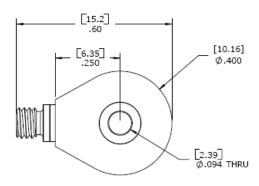
- ±50g to ±1000g Dynamic Range
- Wide bandwidth up to 10kHz
- Welded Construction, Titanium
- Hermetically Sealed
- Annular Shear Mode
- Stable Temperature Response
- Miniature, Through-Hole Mount

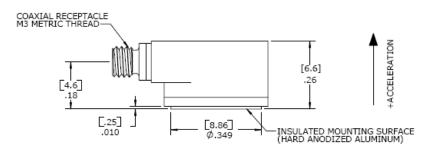
APPLICATIONS

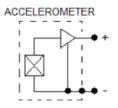
- Vibration & Shock Monitoring
- Laboratory Testing
- Modal Applications
- High Frequency Applications
- General Purpose Usage



dimensions







Model 7101A Accelerometer



performance specifications

All values are typical at +24°C, 100Hz and 4mA excitation unless otherwise stated. Measurement Specialties reserves the right to update and change these specifications without notice. Standard product parameters are described in PSC-1003 for Plug & Play AC Accelerometers.

| Parameters | | | | |
|-------------------------------|--------------------------------|-----------|-----------|------------------------|
| DYNAMIC | | | | Notes |
| Range (g) | ±50 | ±500 | ±1000 | |
| Sensitivity (mV/g) | 100 | 10 | 5 | ±10% |
| Frequency Response (Hz) | 1-8000 | 1-8000 | 1-8000 | ±5% |
| Frequency Response (Hz) | 0.5-10000 | 0.5-10000 | 0.5-10000 | ±1dB |
| Natural Frequency (Hz) | >50000 | >50000 | >50000 | |
| Non-Linearity (%FSO) | ±1 | ±1 | ±1 | |
| Transverse Sensitivity (%) | <5 | <5 | <5 | |
| Shock Limit (g) | 5000 | 5000 | 5000 | |
| ELECTRICAL | | | | |
| Compliance Voltage (Vdc) | 18 to 30 | 18 to 30 | 18 to 30 | |
| Excitation Current (mA) | 2 to 10 | 2 to 10 | 2 to 10 | |
| Bias Voltage (Vdc) | 8 to 12 | 8 to 12 | 8 to 12 | Room Temperature |
| Bias Voltage (Vdc) | 6 to 14 | 6 to 14 | 6 to 14 | -55 to +125°C |
| Output Impedance (Ω) | <100 | <100 | <100 | |
| Full Scale Output Voltage (V) | ±5 | ±5 | ±5 | |
| Residual Noise (g RMS) | 0.0004 | 0.0008 | 0.001 | Broadband 1Hz to 10kHz |
| Discharge Time Constant (sec) | 0.8 to 1.2 | | | |
| Ground Isolation | Isolated from Mounting Surface | | | |
| | | | | |

ENVIRONMENTAL

Temperature Response (%) See Typical Temperature Response Curve

Operating Temperature (°C) -55 to +125 Storage Temperature (°C) -55 to +125

Humidity Hermetically Sealed

PHYSICAL

Sensing Element Ceramic (shear mode)

Case Material Titanium

Electrical Connector M3 Coaxial Receptacle

Weight (grams) 2.4

Mounting #2-56 Insulated Mounting Screw (included)

Mounting Torque 5 lb-in (0.6 N-m)

Calibration supplied: CS-FREQ-0100 NIST Traceable Amplitude Calibration from 20Hz to ±1dB Frequency Response Limit

Supplied accessories: AC-A03230 1x #2-56 Insulated Mounting Screw Assembly (7/16 inch length)

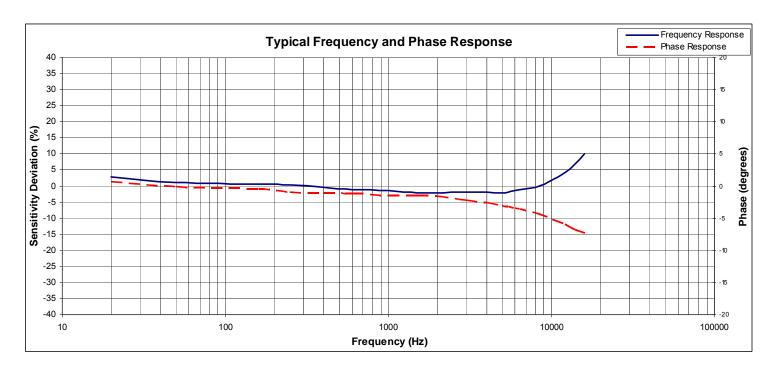
Optional accessories: 311-XXX Cable Assembly, M3 to BNC (XXX designates length in inches, 10ft standard)

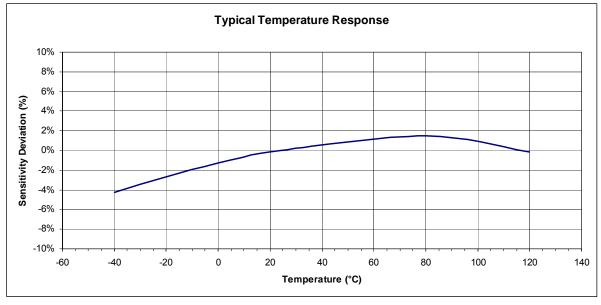
The information in this sheet has been carefully reviewed and is believed to be accurate; however, no responsibility is assumed for inaccuracies. Furthermore, this information does not convey to the purchaser of such devices any license under the patent rights to the manufacturer. Measurement Specialties, Inc. reserves the right to make changes without further notice to any product herein. Measurement Specialties, Inc. makes no warranty, representation or guarantee regarding the suitability of its product for any particular purpose, nor does Measurement Specialties, Inc. assume any liability arising out of the application or use of any product or circuit and specifically disclaims any and all liability, including without limitation consequential or incidental damages. Typical parameters can and do vary in different applications. All operating parameters must be validated for each customer application by customer's technical experts. Measurement Specialties, Inc. does not convey any license under its patent rights nor the rights of others.

Model 7101A Accelerometer



performance specifications





ordering info

PART NUMBERING Model Number+Range
7101A-GGGG
I_____ Range (0050 is 50g)

Example: 7101A-0050 Model 7101A, 50g